



Star Formation Quenching in Quasar Host Galaxies

Stefano Carniani 1, 2*

¹ Cavendish Laboratory, University of Cambridge, Cambridge, United Kingdom, ² Kavli Institute for Cosmology, University of Cambridge, Cambridge, United Kingdom

Galaxy evolution is likely to be shaped by negative feedback from active galactic nuclei (AGN). In the whole range of redshifts and luminosities studied so far, galaxies hosting an AGN frequently show fast and extended outflows consisting in both ionized and molecular gas. Such outflows could potentially guench the start formation within the host galaxy, but a clear evidence of negative feedback in action is still missing. Hereby I will analyse integral-field spectroscopic data for six quasars at $z \sim 2.4$ obtained with SINFONI in the H- and K-band. All the guasars show [OIII] λ 5007 line detection of fast, extended outflows. Also, the high signal-to-noise SINFONI observations allow the identification of faint narrow H α emission (FWHM < 500 km/s), which is spatially extended and associated with star formation in the host galaxy. On paper fast outflows are spatially anti-correlated with star-formation powered emission, i.e., star formation is suppressed in the area affected by the outflow. Nonetheless as narrow, spatially-extended H α emission, indicating star formation rates of at least 50–100 M_{\odot} yr⁻¹, has been detected, either AGN feedback is not affecting the whole host galaxy, or star formation is completely quenched only by several feedback episodes. On the other hand, a positive feedback scenario, supported by narrow emission in H α extending along the edges of the outflow cone, suggests that galaxy-wide outflows could also have a twofold role in the evolution of the host galaxy. Finally, I will present CO(3-2) ALMA data for three out of the six QSOs observed with SINFONI. Flux maps obtained for the CO(3-2) transition suggest that molecular gas within the host galaxy is swept away by fast winds. A negative-feedback scenario is supported by the inferred molecular gas mass in all three objects, which is significantly below what observed in non-active main-sequence galaxies at high-z.

Keywords: QSO, high-redshifts galaxies, galaxy evolution, AGN negative-feedback, AGN positive-feedback, ALMA, molecular gas, emission lines

1. INTRODUCTION

Negative feedback from accreting black holes (BH) is considered a fundamental physical process in galaxy evolution: it is believed to inhibit the excessive growth of massive galaxies and to explain the steep stellar mass function at its high end, to explain the existence of the "red and dead" elliptical galaxies, and to provide a connection between the supermassive BH growth and host galaxy evolution (e.g., Hopkins et al., 2006). Feedback from accreting BH, i.e., from an AGN, takes the form of a fast outflow accelerated by the AGN radiation pressure which pushes gas away from the host galaxy, suppressing both star formation activity and BH accretion (e.g., Fabian, 2012). The recent discoveries of massive, powerful molecular outflows on galactic scales have partially

OPEN ACCESS

Edited by:

Ascensión Del Olmo, Consejo Superior de Investigaciones Científicas (CSIC), Spain

Reviewed by:

Daniela Bettoni, Osservatorio Astronomico di Padova (INAF), Italy Viviana Casasola, Arcetri Astrophysical Observatory, Italy

> *Correspondence: Stefano Carniani sc888@mrao.cam.ac.uk

Specialty section:

This article was submitted to Milky Way and Galaxies, a section of the journal Frontiers in Astronomy and Space Sciences

> Received: 23 August 2017 Accepted: 02 October 2017 Published: 16 October 2017

Citation:

Carniani S (2017) Star Formation Quenching in Quasar Host Galaxies. Front. Astron. Space Sci. 4:24. doi: 10.3389/fspas.2017.00024

1

Quenching in High-z QSOs

confirmed the AGN feedback scenario by showing that the observed outflow rates are larger than the star formation rates and that they can expel the gas from the host galaxy on very short time scales (Cicone et al., 2014, and references therein). Recent ALMA CO observations have also revealed massive molecular outflows in nearby Seyfert 2 galaxies with a outflow rate of an order of magnitude higher than the SFR (Combes et al., 2013; García-Burillo et al., 2014). However, although AGN-driven outflows have been detected in several AGN, we are still missing the "smoking gun" evidence that they are effectively quenching star formation: what we are seeking is a proof that star formation is indeed inhibited in the galaxy regions swept by the outflows.

Here, I report the results obtained by Carniani et al. (2015, 2016, 2017): the characterization of AGN-driven ionized outflows in a sample of quasars at $z \sim 2.4$ and their interaction with the host galaxies.

2. AGN-DRIVEN OUTFLOWS AT Z ~ 2.4

2.1. Sample Selection and Observations

Most of following results are based on seeing limited (~0.6") integral field observations of six luminous (L_{AGN} ~ 10⁴⁷ erg/s) quasars (QSOs) at $z \sim 2.4$ with SINFONI at VLT, aimed at mapping the kinematics of the AGN ionized gas by using the [OIII] λ 5007 emission line (Carniani et al., 2015). The six QSOs have been drawn from the samples of Netzer et al. (2004), Shemmer et al. (2004), and Marziani et al. (2009). The selected sample is characterized by large [OIII] λ 5007 equivalent width (>10Å) and H-band magnitude <16.5 mag. The redshift of the sample has been selected to increase the chances of detecting QSO-feedback, since QSOs activity is expected to reach its peak a $z \sim 2 - 3$. The QSOs are listed in **Table 1**.

2.2. Ionized Outflow Properties

The $[OIII]\lambda 5007$ line profiles in the integrated spectra extracted from the QSO nuclei show prominent blueshifted wings (FWHM ~1,000–1,500 km/s) that suggests the presence of fast gas approaching along the line-of-sight. A kinematical analysis also reveals that the optical line is spatially resolved in five sources and its emission is extended up to ~2 kpc. The morphology of the $[OIII]\lambda 5007$ velocity maps are characterized by conical blue-shifted region that is completely different from the typical "spider" diagram of a simple rotating disc. The shape of the $[OIII]\lambda 5007$ velocity maps and the asymmetric line profiles support the presence of ionized outflowing gas with velocities > 300 km/s in our QSOs. Given the observed velocities, the outflows can only be ascribed to the AGN.

The spatially resolved observations enable to infer the mass (M_o) , radius (v_o) and velocity (R_o) of the outflowing material and, then, to calculate the outflow mass rate (\dot{M}_o) as follow

$$\dot{M}_o = \frac{M_o \nu_o}{R_o}.$$
(1)

The broad wings of the [OIII] λ 5007 line yield to a ionized mass outflow rate of ~10–700 M_{\odot} yr⁻¹. Figure 1 shows the outflow velocity and outflow mass rate as a function of the AGN luminosity. Comparing this results with those obtained

TABLE 1 | Properties of our quasar sample.

Target name (a)	α(J200) (b)	δ(J2000) (c)	Redshift (d)	L _{AGN} [10 ⁴⁷ erg/s] (e)
LBQS 0109 + 0213	01:12:16.9	02:29:48	2.35 ± 0.08	3.0 ± 0.5
2QZ J0028 - 2830	-00:28:30.4	-28:17:06	2.40 ± 0.09	1.9 ± 0.4
HB89 0504 + 030	03:31:06.3	-38:24:05	2.48 ± 0.09	1.7 ± 0.4
HE 0109 - 3518	01:11:43.5	-35:03:01	2.407 ± 0.007	4.4 ± 0.9
HB89 0329 – 385	05:07:36.4	03:07:52	2.44 ± 0.03	3.0 ± 1.2
HE 0251 - 5550	02:52:40.1	-55:38:32	2.35 ± 0.05	4.1 ± 0.8

(a), ID of the target; (b) and (c), coordinates; (d), redshift inferred from the [Oiii] λ 5007 line; (e), AGN bolometric luminosity that has been estimated using the relation $L_{AGN} \sim 6\lambda L (\lambda 5100 \text{Å})$ (Marconi et al., 2004).

from previous studies in literature (Greene et al., 2012; Cicone et al., 2014; Harrison et al., 2014; Sun et al., 2014; Brusa et al., 2015; Cresci et al., 2015; Feruglio et al., 2015), we clearly observe a relation between outflow properties and AGN luminosities (L_{AGN}). The velocity and mass rate of the fast gas increase with the L_{AGN} supporting the scenario that these outflows are AGN-driven and their properties depend on the AGN activity.

The molecular and ionized outflow seems to follow two different \dot{M}_o -L_{AGN} relations: mass rate estimated in molecular outflows is ~50 higher than that estimated in ionized outflows. This discrepancy may indicate that most of the gas in the outflow is in molecular gas phase, while the ionized gas content is <10% of the total fast gas. Similar results have recently confirmed also in the work by Fiore et al. (2017).

2.3. Star Formation in the QSO Host Galaxies

In three QSOs of the selected sample (2QZ J0028–2830, HB89 0329–385 and LBQS 0109 + 0213) we have also detected narrow (FWHM < 500 km/s) and spatially diffuse emission in [OIII] λ 5007 and H α . The non-detection of the corresponding narrow [NII] component exclude excitation by the AGN radiation, since the optical line ratio is well consistent with gas excited in HII region. The detection of the narrow H α component indicates ongoing star-formation in the AGN host galaxies with SFR ~50–100 M $_{\odot}$ yr⁻¹ (assuming the Log(SFR/M $_{\odot}$ yr⁻¹) = Log(L_{H α}/erg s⁻¹) – 41.27 relation by Kennicutt and Evans 2012).

More intriguingly, the presence of the ionized outflows appears to be spatially anti-correlated with the emission of the narrow components indicating that the star formation is suppressed and/or prevented in the outflow region (**Figure 2**). A similar scenario has also been observed by Cresci et al. (2015) in a radio-quiet QSO at z = 1.7. Even in this case, the star-formation activity is absent in the AGN-driven outflow, while star-formation regions are clearly visible at the edges of the outflow cone.

All these observations may be interpreted as evidences for AGN negative feedback in action, since star formation is quenched in the regions where the fast outflows interact with the

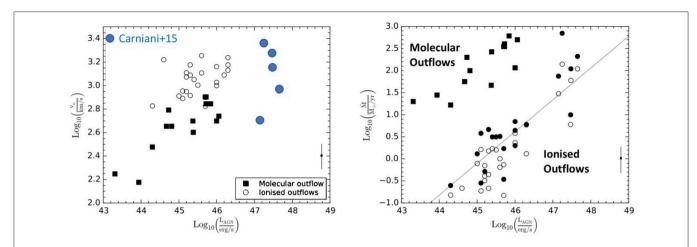


FIGURE 1 Outflow velocity (left) and mass rate (right) vs. AGN luminosity (Figure is an adaption from Carniani et al., 2015). Open circles represent the estimates of ionized outflows obtained from [OIII] λ 5007 line, while the filled marks are based on H β . A representative error bar is shown at right in each plot and it corresponds to an average error of \pm 0.2 dex for the outflow velocity and \pm 0.3 dex for the outflow mass rate. The errors take also in account for uncertainties due to projection effects. The best-fit $\dot{M}_o - L_{AGN}$ relation for the ionized outflows is indicated in the panel with a black line. Square points indicate velocities and outflow rate inferred from molecular outflows. Carniani, A&A, 580, A102, 2015, reproduced with permission [©] ESO.

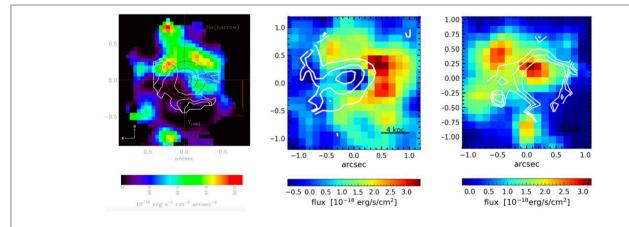


FIGURE 2 | Intensity map of narrow H α (left and middle) emission and [OIII] λ 5007 (right) emission for the three quasars showing ionized outflow anti-correlated with the star formation: 2QZ J0028–2830 from Cano-Díaz et al. (2012), HB89 0329–385 and LBQS 0109 + 0213 from Carniani et al. (2015, 2016). The stamps are 1"×1", 1.2"×1.2", and 1.2"×1.2", respectively for the three sources. The white contours in both maps trace the blue shifted [OIII] λ 5007 velocities of the broad component tracing the ionized outflow. The contours represent the velocities –390, –360, and 330 km/s for 2QZ J0028–2830, –150, 100, –50 km/s for HB89 0329 – 38, and 300, 275, and 250 km/s for LBQS 0109 + 0213. Credit: Cano-Díaz, A&A, 537, L8, 2012, reproduced with permission[®] ESO; Carniani, A&A, 591, 28C, 2016, reproduced with permission[®] ESO.

host galaxy. However, optical emission lines, such as $[OIII]\lambda 5007$ and H α , can be affected by differential extinction effects and current SINFONI observations are not sufficient to rule out the possibility that the lack of star formation emission in the outflow region is caused by dust obscuration. In this regards, these QSOs were proposed as targets of two ALMA programs in Cycle 2 and 3 with the goal to observe the CO(3-2) line and map the distribution of the cold molecular gas in the host galaxies. Indeed, since the CO emission line is a good tracer of the cold molecular gas, which is the main fuel of star formation activity, and it is not affected by dust obscuration, the spatially distribution of molecular gas may support (or confute) negative feedback scenario in the QSOs.

2.4. Molecular Gas

The three QSOs, showing star formation spatially anti-correlated to ionized outflows, have been observed with ALMA in the band at \sim 3 mm, where CO(3-2) is redshifted. Although the targets have similar properties and the continuum emission at \sim 3 mm (\sim 0.9 mm rest frame) is visible in all of them, CO(3-2) transition at the systemic velocity of the sources is detectable only in one out of three QSOs (LBQS 0109 + 0213).

Both redshift and line width of the molecular line are consistent, within the errors, with those of the narrow $[OIII]\lambda 5007$ and H α component observed with SINFONI and discussed in the previous section. As expected, the CO(3-2) surface brightness appears to be asymmetrically distributed

around the nucleus, similarly to the flux map of the narrow optical lines, indicating that the emission from molecular gas is absent or faint in the outflow region (**Figure 3**). Since the CO line is not affected by dust attenuation, ALMA observations support the scenario in which AGN-driven fast winds clear out ionized and molecular gas from the host galaxy, and quench star formation at least in the outflow region.

Assuming a $L'_{CO(3-2)}/L'_{CO(1-0)}$ ratio of 1 (Carilli and Walter, 2013; Carniani et al., 2017) infer a molecular gas mass for LBQS 0109 + 0213 of M_{gas} = 0.8–4 × 10¹⁰ M_☉ depending on the assumed conversion factor between CO(1-0) luminosity and gas mass ($\alpha_{CO} = 0.8-4 M_{\odot}/K \text{ km/s pc}^2$; Bolatto et al. 2013). For the other two QSOs, non-detections yield to an upper limit on the molecular mass of M_{gas} < 0.2 – 1.2 × 10¹⁰ for 2QZ J0028–2830 and M_{gas} < 0.2 – 1.0 × 10¹⁰ for HB89 0329– 385. The inferred molecular masses (or upper limits) are clearly below what observed in main-sequence galaxies with similar redshift and SFR, while they are comparable to molecular masses observed in active galaxies (**Figure 4**). Indeed, the depletion timescale, which is the time required for the outflow to remove the gas from the galaxy ($\tau_{dep} = M_{gas}/SFR$), estimated for each QSOs of our sample ($\tau_{dep} < 800$ Myr) is consistent to those observed in high—z submillimetre galaxies (SMGs) and obscured QSOs at z = 1.5 - 2.5 (Banerji et al., 2017; Kakkad et al., 2017).

The low depletion timescale may yield to the conclusion that the three QSOs host galaxies are still in a starburst phase and the AGN-driven outflows do not influence the star formation activity. However, the CO, $[OIII]\lambda5007$ and H α maps clearly exhibits a cavity in the outflow region leading to the conclusion that a fraction of molecular gas has been removed from the galaxy by the outflow (*negative feedback*), but, at the same time, we have star-formation on-going in the rest of the galaxy. This star-formation could be also enhanced by the outflow pressure itself (*positive feedback*), as expected by recent simulation (e.g., Zubovas and Bourne, 2017). Unfortunately, the sensitivity of current ALMA observations is not sufficient to reveal the presence outflowing molecular gas in LBQS 0109 + 0213 and we cannot evaluate the fraction of the gas that has been already removed due the AGN-driven outflow.

3. SUMMARY AND CONCLUSIONS

Carniani et al. (2015, 2016, 2017) carried out seeing-limited, near-IR integral-field spectroscopic observations with SINFONI in Hand K-band of six high-luminosity ($L_{bol} > 10^{47}$ erg/s) QSOs at $z \sim 2.4$.

- Five objects show a broad [OIII] λ 5007 line revealing spatially extended ionized fast gas with velocities >500 km/s and outflow mass rates of ~ 10 700 M_{\odot} yr⁻¹.
- Velocity, mass rate, kinetic energy, momentum mass rate of the ionized outflows seem to correlate with the observed AGN luminosities, indicating the these outflows are AGN-driven.
- The comparison between the relation mass outflow rate and AGN luminosity obtained from molecular and ionized outflow suggests that outflow masses are mainly dominated by molecular gas.

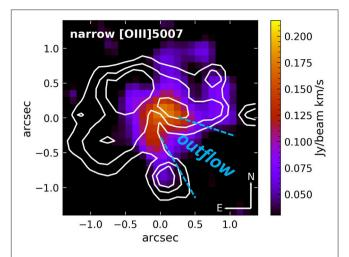
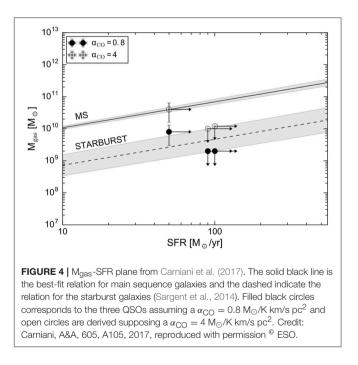


FIGURE 3 | The color background image CO(3-2) flux map of LBQS0109, while white contours indicate the narrow [OIII] λ 5007 emission tracing star-formation emission in the host galaxy. Contours are in steps of $1\sigma = 0.4 \times 10^{-18}$ erg/s/cm², starting at 2σ . The blue dashed line indicates the direction of the AGN-driven outflow inferred from the velocity map of the broad components. Star-formation and molecular gas emission is faint/absent in the outflow region. The figure is an adaptation from Carniani et al. (2017). Credit: Carniani, A&A, 605, A105, 2017, reproduced with permission [©] ESO.



• In three QSOs, we detect narrow [OIII] λ 5007 and H α emission tracing quiescent gas in the host galaxy and excited by star formation activity. The emission of these narrow components is absent and/or faint in the outflow regions supporting a clear evidence of negative-feedback in action. However, the high SFR (>50 M_{\odot} yr⁻¹) inferred from the narrow H α line indicates the star formation is halted only in the outflow regions.

• ALMA observations have revealed CO(3-2) emission at the systemic velocity of the host galaxy only in one QSO and the flux map of the molecular line is similar to those obtained from the narrow optical lines. The lack of CO(3-2) emission in the outflow region indicates that both ionized and molecular gas have been removed by AGN-driven outflow

SINFONI and ALMA observations hint that AGN feedback is not able to prevent completely star formation in QSO host galaxies. On the other hand, theses results suggest that several explosive events are necessary to accomplish the suppression. This research would benefit from a larger sample with similar AGN luminosities and redshift in order to reach more reliable results. In addition, new deeper ALMA observations may reveal the presence of molecular outflow in these QSOs and evaluate what fraction of the total molecular gas content has been swiped out from the host galaxy.

REFERENCES

- Banerji, M., Carilli, C. L., Jones, G., Wagg, J., McMahon, R. G., Hewett, P. C., et al. (2017). The discovery of gas-rich, dusty starbursts in luminous reddened quasars at $z \sim 2.5$ with ALMA. *Month. Notices R. Astron. Soc.* 465, 4390–4405. doi: 10.1093/mnras/stw3019
- Bolatto, A. D., Wolfire, M., and Leroy, A. K. (2013). The CO-to-H₂ conversion factor. Annu. Rev. Astron. Astrophys. 51, 207–268. doi: 10.1146/annurev-astro-082812-140944
- Brusa, M., Bongiorno, A., Cresci, G., Perna, M., Marconi, A., Mainieri, V., et al. (2015). X-shooter reveals powerful outflows in zl. X-ray selected obscured quasi-stellar objects. *Month. Notices R. Astron. Soc.* 446, 2394–2417. doi: 10.1093/mnras/stu2117
- Cano-Díaz, M., Maiolino, R., Marconi, A., Netzer, H., Shemmer, O., and Cresci, G. (2012). Observational evidence of quasar feedback quenching star formation at high redshift. *Astron. Astrophys.* 537:L8. doi: 10.1051/0004-6361/201118358
- Carilli, C. L., and Walter, F. (2013). Cool Gas in High-Redshift Galaxies. Annu. Rev. Astron. Astrophys. 51, 105–161. doi: 10.1146/annurev-astro-082812-140953
- Carniani, S., Marconi, A., Maiolino, R., Balmaverde, B., Brusa, M., Cano-Díaz, M., et al. (2015). Ionised outflows in z ~ 2.4 quasar host galaxies. *Astron. Astrophys.* 580:A102. doi: 10.1051/0004-6361/201526557
- Carniani, S., Marconi, A., Maiolino, R., Balmaverde, B., Brusa, M., Cano-Díaz, M., et al. (2016). Fast outflows and star formation quenching in quasar host galaxies. *Astron. Astrophys.* 591:A28. doi: 10.1051/0004-6361/201528037
- Carniani, S., Marconi, A., Maiolino, R., Feruglio, C., Brusa, M., Cresci, G., et al. (2017). AGN feedback on molecular gas reservoirs in quasars at z ~2.4. Astron. Astrophys. 605:A105. doi: 10.1051/0004-6361/201730672
- Cicone, C., Maiolino, R., Sturm, E., Graciá-Carpio, J., Feruglio, C., Neri, R., et al. (2014). Massive molecular outflows and evidence for AGN feedback from CO observations. *Astron. Astrophys.* 562:A21. doi: 10.1051/0004-6361/201322464
- Combes, F., García-Burillo, S., Casasola, V., Hunt, L., Krips, M., Baker, A. J., et al. (2013). ALMA observations of feeding and feedback in nearby Seyfert galaxies: an AGN-driven outflow in NGC 1433. Astron. Astrophys. 558:A124. doi: 10.1051/0004-6361/201322288
- Cresci, G., Mainieri, V., Brusa, M., Marconi, A., Perna, M., Mannucci, F., et al. (2015). Blowin' in the Wind: Both "Negative" and "Positive" Feedback in an Obscured High-z Quasar. Astrophys. J. 799:82. doi: 10.1088/0004-637X/799/1/82
- Fabian, A. C. (2012). Observational evidence of active galactic nuclei feedback. Annu. Rev. Astron. Astrophys. 50, 455–489. doi: 10.1146/annurev-astro-081811-125521
- Feruglio, C., Fiore, F., Carniani, S., Piconcelli, E., Zappacosta, L., Bongiorno, A., et al. (2015). The multi-phase winds of Markarian 231: from the hot, nuclear, ultra-fast wind to the galaxy-scale, molecular outflow. *Astron. Astrophys.* 583:A99. doi: 10.1051/0004-6361/201526020

AUTHOR CONTRIBUTIONS

The author confirms being the sole contributor of this work and approved it for publication.

ACKNOWLEDGMENTS

I thank A. Marconi, R. Maiolino, C. Cicone, G. Cresci, C. Feruglio, M. Brusa, M. Cano-Díaz, V. Mainieri, B. Balmaverde, R. Schneider, F. Fiore, A. Ferrara, F. La Franca, S. Gallerani, F. Mannucci, T. Nagao, H. Netzer, E. Piconcelli, A. Comastri, E. Sani, L. Testi, G. Risaliti, and O. Shemmer for the useful comments and discussions. SC acknowledges financial support from the Science and Technology Facilities Council (STFC). We thank the reviewers for a very quick and thoughtful report.

- Fiore, F., Feruglio, C., Shankar, F., Bischetti, M., Bongiorno, A., Brusa, M., et al. (2017). AGN wind scaling relations and the co-evolution of black holes and galaxies. *Astron. Astrophys.* 601:A143. doi: 10.1051/0004-6361/2016 29478
- García-Burillo, S., Combes, F., Usero, A., Aalto, S., Krips, M., Viti, S., et al. (2014). Molecular line emission in NGC 1068 imaged with ALMA. I. An AGN-driven outflow in the dense molecular gas. *Astron. Astrophys.* 567:A125. doi: 10.1051/0004-6361/201423843
- Greene, J. E., Zakamska, N. L., and Smith, P. S. (2012). A spectacular outflow in an obscured quasar. Astrophys. J. 746:86. doi: 10.1088/0004-637X/ 746/1/86
- Harrison, C. M., Alexander, D. M., Mullaney, J. R., and Swinbank, A. M. (2014). Kiloparsec-scale outflows are prevalent among luminous AGN: outflows and feedback in the context of the overall AGN population. *MNRAS* 441, 3306–3347. doi: 10.1093/mnras/stu515
- Hopkins, P. F., Somerville, R. S., Hernquist, L., Cox, T. J., Robertson, B., and Li, Y. (2006). The relation between quasar and merging galaxy luminosity functions and the merger-driven star formation history of the universe. *Astrophys. J.* 652, 864–888. doi: 10.1086/508503
- Kakkad, D., Mainieri, V., Brusa, M., Padovani, P., Carniani, S., Feruglio, C., et al. (2017). ALMA observations of cold molecular gas in AGN hosts at z = 1.5
 evidence of AGN feedback? *Month. Notices R. Astron. Soc.* 468, 4205–4215. doi: 10.1093/mnras/stx726
- Kennicutt, R. C., and Evans, N. J. (2012). Star formation in the milky way and nearby galaxies. Annu. Rev. Astron. Astrophys. 50, 531–608. doi: 10.1146/annurev-astro-081811-125610
- Marconi, A., Risaliti, G., Gilli, R., Hunt, L. K., Maiolino, R., and Salvati, M. (2004). Local supermassive black holes, relics of active galactic nuclei and the X-ray background. *Month. Notices R. Astron. Soc.* 351, 169–185. doi: 10.1111/j.1365-2966.2004. 07765.x
- Marziani, P., Sulentic, J. W., Stirpe, G. M., Zamfir, S., and Calvani, M. (2009). VLT/ISAAC spectra of the H β region in intermediate-redshift quasars. III. H β broad-line profile analysis and inferences about BLR structure. *Astron. Astrophys.* 495, 83–112. doi: 10.1051/0004-6361:2008 10764
- Netzer, H., Shemmer, O., Maiolino, R., Oliva, E., Croom, S., Corbett, E., et al. (2004). Near-infrared spectroscopy of high-redshift active galactic nuclei. II. Disappearing narrow-line regions and the role of accretion. *Astrophys. J.* 614, 558–567. doi: 10.1086/423608
- Sargent, M. T., Daddi, E., Béthermin, M., Aussel, H., Magdis, G., Hwang, H. S., et al. (2014). Regularity underlying complexity: a redshift-independent description of the continuous variation of galaxy-scale molecular gas properties in the mass-star formation rate plane. *Astrophys. J.* 793:19. doi: 10.1088/0004-637X/ 793/1/19

- Shemmer, O., Netzer, H., Maiolino, R., Oliva, E., Croom, S., Corbett, E., et al. (2004). Near-infrared spectroscopy of high-redshift active galactic nuclei. I. A metallicity-accretion rate relationship. *Astrophys. J.* 614, 547–557. doi: 10.1086/423607
- Sun, A.-L., Greene, J. E., Zakamska, N. L., and Nesvadba, N. P. H. (2014). ALMA observations of a candidate molecular outflow in an obscured quasar. *Astrophys. J.* 790:160. doi: 10.1088/0004-637X/790/2/160
- Zubovas, K., and Bourne, M. A. (2017). Do AGN outflows quench or enhance star formation? *Month. Notices R. Astron. Soc.* 468, 4956–4967. doi: 10.1093/mnras/stx787e

Conflict of Interest Statement: The author declares that the research was conducted in the absence of any commercial or financial relationships that could be construed as a potential conflict of interest.

Copyright © 2017 Carniani. This is an open-access article distributed under the terms of the Creative Commons Attribution License (CC BY). The use, distribution or reproduction in other forums is permitted, provided the original author(s) or licensor are credited and that the original publication in this journal is cited, in accordance with accepted academic practice. No use, distribution or reproduction is permitted which does not comply with these terms.